

### **DESCRIPTION**

The WTA Series features a slim, compact, energy-efficient adjustable wallpack in lumen packages ranging from 3600 lumens to over 10,500 lumens. This adjustable wallpack allows the user to aim and set the fixture from 0° (pointing down) up to 90°, allowing for light to be aimed where it is needed. The WTA has efficacies up to 133 LPW and provides over 70% energy savings compared to HID technology, and is ideal for retail entryways, schools, medical complexes, retail entrances, any commercial buildings, and multifamily properties.

# **SPECIFICATIONS**

#### Construction:

- Die-cast aluminum housing in a powder coated bronze finish with stainless steel hardware
- UV-stabilized polycarbonate lens
- Integral heat sink maximizes heat dissipation for longer LED life
- Hinged back box isolates drivers from LEDs and offers easy access to drivers
- Backbox includes three conduit entry points (one on top and two on the sides)

### Optics/LEDs:

- Less than 1% uplight to minimize light pollutions (pointing down)
- Type III distribution pointing down (3000K Type II)
- 27W to 80W LED models replace 100W to 320W HID for up to 70% energy savings
- Up to 10,500 lumens for a variety of applications
- Efficacies up to 133 LPW maximize energy savings and utility rebates
- · Available in 3000K, 4000K and 5000K CCT
- L70 >100,000 hours
- CRI ≥70

### Electrical:

- · Class 2 power supply, 120 to 277VAC, 50/60Hz
- 1-10V Dimming driver

### Testing & Compliance:

- cULus Listed for Wet Locations
- Tested to meet IP65 requirements
- Operating temperatures: -40°C to 40°C (-40°F to 104°F)
- DesignLights Consortium<sup>®</sup> (DLC) PREMIUM Qualified (verify QPL for specific models)

### Installation:

- Housing can be adjusted from 0° to 90° for forward throw (10° increments)
- · Backbox accommodates conduit entry on both sides and top
- Mounts to a standard 3-1/2" or 4" square electrical J-box

### **Options**:

• Factory installed 120/277VAC button type photocontrol (PC)

### Accessories:

- Bluetooth enabled dimming occupancy sensor, PIR, black finish (LE-WTA-BL-KIT) or LE-WTA-BL-12V-KIT)
- Button type universal photocontrol 120/277VAC (PCU)

### Warranty:

• Five Year Warranty (Terms and Conditions Apply)

# WTA Series Adjustable LED Wallpack

Model:	Date:
Accessories:	
Job Name	Type:















Specs at a Glance					
Model	WTA-27	WTA-40	WTA-67	WTA-80	
Wattage (W)*	27W	40W	67W	80W	
Lumens (Im)	3600	5200	8800	10,500	
Efficacy (LPW)	133	130	131	131	
Equivalency (HID)	100W	150-175W	200-250W	250-320W	
CCT (K)	3000K, 4000K, 5000K				
CRI	≥70				
Input Voltage	120-277VAC, 50/60Hz, 1-10V Dimming				
Operating Temp	-40°C to 40°C (-40°F to 104°F)				
Certifications	cULus Listed for Wet Locations, DLC PREMIUM				
Warranty	5 Years				
Weight	3.4 lbs	4.0 lbs	7.3 lbs	7.8 lbs	

<sup>\*</sup> Nominal Wattage, tested at 5000K CCT. Values at 120/277VAC. See performance table for more detailed lumen information.

Note: Environment and application will affect actual performance. Typical values and  $25^{\circ}\text{C}$  ( $77^{\circ}\text{F}$ ) used for testing. Specifications subject to change without notice.

ULTIMATE PERFORMANCE. UNPARALLELED VALUE.



# Ordering Information (Example: WTA-40-VS-3K-BR-PC)

Series	Wattage	Input Voltage	ССТ	Finish	Options (Factory Installed)
WTA	27 = 27W	VS = 120/277VAC	3K = 3000K	BR = Bronze	PC = Button Photocontrol 120/277VAC
	40 = 40W		4K = 4000K		
	67 = 67W		5K = 5000K		
	80 = 80W				

# LiteLogic Accessories1 (Field Installed)

<u>LE-WTA-BL-KIT</u><sup>2</sup> = Bluetooth Enabled Dimming Occupancy Sensor, PIR, Black Finish

LE-WTA-BL-12V-KIT3 = Bluetooth Enabled Dimming Occupancy Sensor, PIR, Includes 12V Power Adapter, Black Finish

PC = Button Photocontrol 120/277VAC

### Notes

- <sup>1</sup> Order as a separate line item, shipped in a separate box for installation in the field
- <sup>2</sup> For 27W, 40W and 80W models only
- <sup>3</sup> For 67W models only

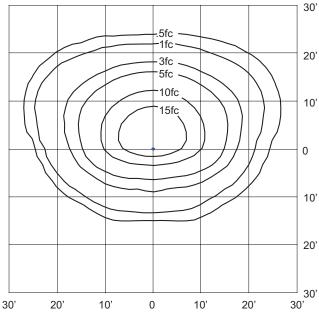
# **Sample Photometry**

# WTA-67-VS-5K

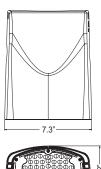
IES: TYPE III Short MOUNTING HEIGHT: 10'

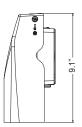
TILT: ZERO

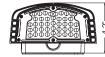
HORIZONTAL SPACING CRITERIA: 2.46



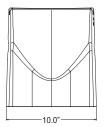
# **Dimensions**

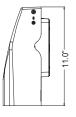


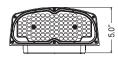












WTA-67 WTA-80

ULTIMATE PERFORMANCE. UNPARALLELED VALUE.

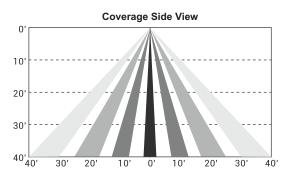
# Sensor Details - Bluetooth Enabled (Accessories LE-WTA-BL-KIT and LE-WTA-BL-12V-KIT) Click here for sensor details

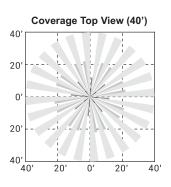


LE-C3 12V Adapter

(LE-FXA-BL-12V-KIT Only)







# SEE APP FOR SENSOR SETTINGS

For a complete list of **LiteLogic** compatible products, <u>click here</u>.











ULTIMATE PERFORMANCE. UNPARALLELED VALUE.

