

Model:	 Date:
Accessories:	
Job Name:	Type:

ARCHON DE SYSTEM

Double-Ended (DE) Lamp Grow Light System

The ARCHON DE featuring the addition of the SafeDElock™ socket (Patent No. 10,720,741) is an upgraded design from our original HDE reflector family. The optical design of the reflector is unique when compared to competitive products. The fine hammertone texture provides more reflective surface area resulting in more intense uniformity than large hammertone reflectors. Photometric performance was increased by reducing the space between the lamp and reflector intersection, minimizing light loss. The reflector was designed with the grower in mind for ease of use and superior yielding performance.

Growlite's team of engineers have developed a patented industry leading socket design that provides safety from electrical shock and ensures the accurate installation of the lamp. The lamps are easily installed in the SafeDElock™ socket from the top of the unit and require the user to rotate the lamp 172° to initiate an electrical/power connection. The SafeDElock™ socket also eliminates the risk of arcing inside the socket due to improper installation.

FEATURES

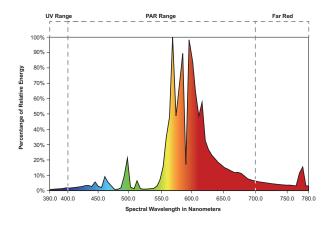
- Compact reflector design maximizes DE lamp performance and photometric control
- 95% Reflective aluminum with fine hammertone texture increases intensity and uniformity
- SafeDElock™ socket (Patent No. 10,720,741)
 ensures safe installation of the lamp, eliminating
 shock and fire hazards which are common with
 standard DE sockets
- Installation of DE lamps from the top of the unit allows for easier and safer work environment
- UL 8800 Listed for Damp Locations (GLH-HDE-E-UL Only)
- Remote ballast mounting capability (15 feet)
- 825W, 750W and 600W Dimmable settings
- 1150W Overdrive setting
- External control capability (controls sold separately)
- Staggered start ignition
- · LED display with status indicator
- UL Listed for Damp Locations (GLB-1000-DE-240/277 Only)
- Universal "Stingray" ballast bracket allows for integral vertical or horizontal ballast mounting (included in system or as an independent accessory)











ORDERING INFORMATION

Example: GLH-HDE-E-UL-1000-HPS-240/277

Example: 0EI1-110E-E-0E-1000-111 0-240/211			
System/Configuration	Description Archon DE Reflector, 1000W HPS DE lamp, 1000W DE ballast, Ballast Mounting Plate		
GLH-HDE-E-UL-1000-HPS-240/277*			
Individual Products	Description	Weight	
GLH-HDE-E-UL**	Archon DE Reflector (UL 8800 Listed)	4.5 lbs (2.0kgs)	
GLL-1000-HDEL-HPS	1000W HPS DE lamp	1.0 lbs (0.45kgs)	
GLB-1000-DE-240/277	1000W DE ballast 240/277VAC	9.9 lbs (4.49kgs)	
GLA-STINGRAY	Ballast Mounting Plate	2.0 lbs (0.91kgs)	

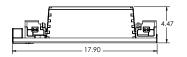
*Consult factory for additional accessories
** Reflector only, does not include Ballast Mounting Plate

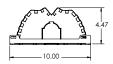


SPECIFICATIONS

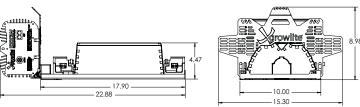
REFLECTOR (GLH-HDE-E-UL)

- SafeDElock™ socket (Patent No. 10,720,741) ensures safe installation of the lamp, eliminating shock and fire hazards which are common with standard DE sockets
- Constructed of heavy-duty 22 gauge steel
- 12" 16AWG ballast connector for integral ballast mount
- 15' 16AWG lamp to ballast extension cord for remote ballast mount
- UL 8800 Listed for Damp Locations
- One (1) pair of V-Hooks for mounting included
- · Five Year Warranty (Terms and Conditions Apply)

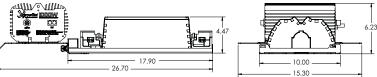




REFLECTOR ONLY (UL 8800 LISTED)



INTEGRAL VERTICAL MOUNTED BALLAST (Ballast mounting plate sold separately)



INTEGRAL HORIZONTAL MOUNTED BALLAST (Ballast mounting plate sold separately)

1000W DE BALLAST (GLB-1000-DE-240/277)

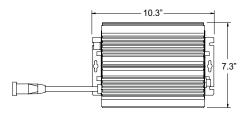
- Operates SE and DE 1000W lamps only
- 825W, 750W and 600W dimmable settings
- 1150W Overdrive setting
- External control capability (Controls sold separately)
- · Staggered start ignition
- 240/277VAC Voltage sensing input
- 6' 240VAC Line cord with plug
- · Standard S-Type lamp connector
- UL Listed for Damp Locations
- Three Year Warranty (Terms and Conditions Apply)

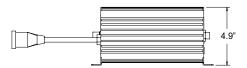
PERFORMANCE

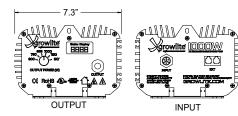
- Rated Voltage: 240/277VAC
- Input Frequency: 50/60Hz
- Ambient operating temperature (TA): -20°C to +40°C (-4°F to +104°F)
- Total Harmonic Distortion (THD): <10%
- Current draw: 4.50A @ 240VAC, 3.80A @ 277VAC
- Inrush Current: 40A
- Operates > 100kHz

PROTECTIONS

- · Short circuit
- · Open circuit
- · Ignition failure
- · End of Lamp Life
- Thermal Protection
 Soft-start
- Over voltage
- · Under-voltage
- · Hot Re-strike







SPECIFICATIONS

1000W HPS DE LAMP (GLL-1000-HDEL-HPS)

PHYSICAL DATA / REQUIREMENTS

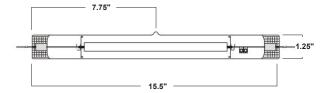
Lamp Wattage: 1000WPPF: 2,000 µmol/sInitial Lumens: 144,400

• Color Temperature: 2,000K

• Burning Position: HORIZONTAL ± 15°

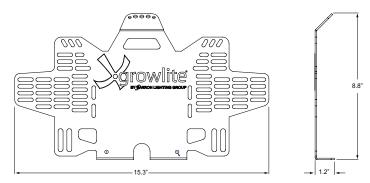
Bulb Designation: T10Fixture Rating: Open

• One Year Warranty (Terms and Conditions Apply)



BALLAST MOUNTING PLATE (GLA-STINGRAY)

 Standard removable universal ballast bracket allows for integral vertical or horizontal mounting of ballast



(included in system or as an independent accessory)